

TIPS FOR BUS SAFETY



REMEMBER 5 AND 5:

STAY 5 GIANT STEPS AWAY FROM THE STREET WHILE WAITING FOR THE BUS AND 5 GIANT STEPS AWAY FROM THE BUS WHEN GETTING OFF.



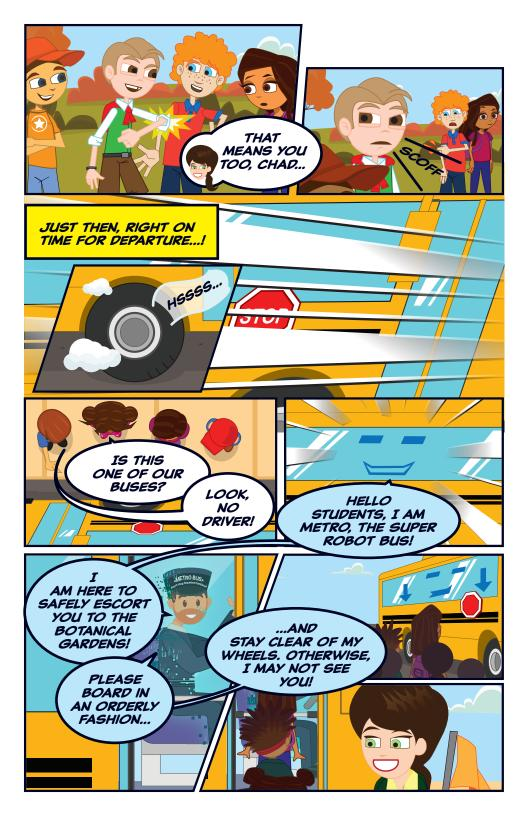


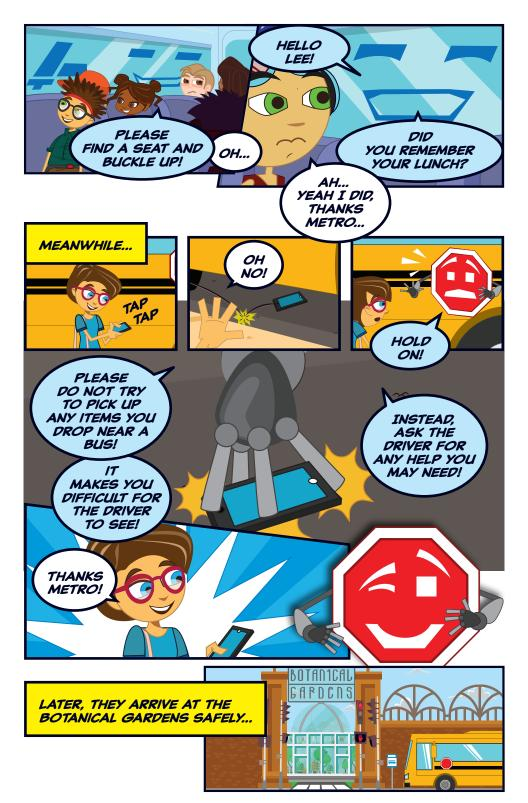
WORD SEARCH

U Ι F L S W Μ D Т J Ν J Ρ Α T \mathbf{L} E G Ν W S R Ι Ι W W В U Ι Ζ C Η C Ρ R Α V Ρ Ι R U Ι Ε Ι Μ F Z Η R S Т R S S Ρ 0 \mathbf{L} \mathbf{L} G G C 0 C Y Μ Ρ D D Т K K K Ε В C G R 0 Ν J 0 K R Ν Ν U S S Ρ W Ι L Ρ Т S Ι J Ι Α В U Ρ J J S F Α R Η X В S Ρ U В V V Ρ W V J Т J U E Ρ D F Х K Z Ι J Ν Ρ G S R S Η C S Ε W 0 В Ε Ρ Ι S Η Ι G Ρ Т S F L Α Ν Α D 0 В Т L Е В Т Α Ε S J Ι Y Α U Α Ζ Z Ρ Μ Ν Ι V 0 М 0 W Y J Ρ Η 0 S N U В Q G J G D Ρ X D M D Z U W U W 0 L L Ε V Ε U Y Η F AISLES
FLASHING
RED
SEATBELT
BUCKLEUP
HANDRAIL
SAFETY
STOPSIGN
BUSDRIVER
MIRROR
SCHOOLBUS
YELLOW

HARD FACTS ABOUT SCHOOL BUS SAFETY!

SOME 25 MILLION STUDENTS NATIONWIDE BEGIN AND END THEIR DAY WITH A TRIP ON A SCHOOL BUS. DESIGNED FOR SAFETY, WITH FLASHING LIGHTS, GIANT MIRRORS, HIGH SEAT BACKS AND THAT BRIGHT YELLOW COLOR, SCHOOL BUSES KEEP MORE THAN 17 MILLION CARS AWAY FROM SCHOOL BUILDINGS.






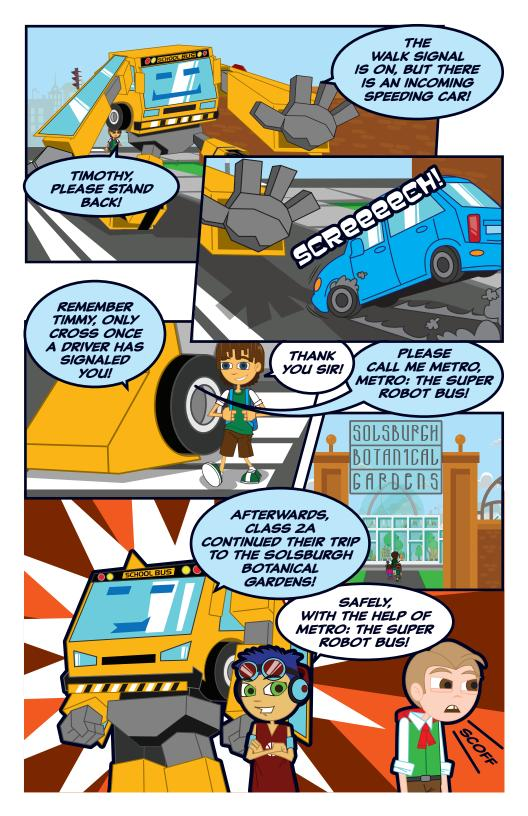


SPOT THE DIFFERENCE

SCHOOL BUSES ARE THE SAFEST WAY FOR STUDENTS TO TRAVEL, BUT AS A PASSENGER YOU STILL NEED TO DO YOUR PART TO STAY AWARE AND PREVENT INJURIES. BELOW ARE TWO PICTURES OF STUDENTS RIDING THE BUS.


CAN YOU SPOT THE **5** DIFFERENCES BETWEEN THE PICTURES? WHICH PICTURE SHOWS THE CORRECT WAY TO SAFELY RIDE THE SCHOOL BUS, CIRCLE THE LETTER.





CROSSWORD PUZZLE

USE THIS CROSSWORD PUZZLE TO PUT WHAT YOU LEARNED FROM THIS BOOK TO THE TEST! EVERYTHING HERE CAN BE FOUND IN PREVIOUS PAGES, SO DON'T BE AFRAID TO GO BACK AND CHECK YOUR ANSWERS!




ACROSS

- 2. STAY AWAY FROM THE BUS ____ AT ALL TIMES.
- 5. WHEN WAITING FOR THE BUS, STAY AT LEAST ____ GIANT STEPS AWAY FROM THE STREET.
- 8. GRAB THE ____ SO YOU DON'T TRIP ON THE STAIRS.
- 9. WAIT FOR THE BUS TO ____ COMPLETELY BEFORE YOU STAND UP.

DOWN

- YOU CAN TALK ____ TO YOUR FRIENDS AND LAUGH, BUT DO NOT SCREAM, IT DISTRACTS THE DRIVER.
- 2. DO NOT PUT YOUR HEAD, ARMS, PAPERS OR ANYTHING OUT THE ____
- 3. IF YOU HAVE TO CROSS THE STREET, WAIT UNTIL THE DRIVER ____ TO YOU THAT IT IS OK.
- 4. FIND A ____ AND SIT DOWN IMMEDIATELY.
- 6. WALK ON THE ____ WHEREVER AVAILABLE.
- 7. LEAVE HOME ____.



ANSWER KEY



			1											
											¹Q			
² ₩	н	E	E	L	³ S						Ū		⁴ S	
I					I			_		5 F	I	v	E	
N					G		⁶ s	١.			E		А	
D					N		I		⁷ E		T		т	
0				8 H	Α	N	D	R	А	I	L			
W	I				L		E		R		Y			
					s		W		L					
							A		Y					
							L							
							к							
							9s	Т	0	P				







