

UNDERSTANDING BLIND PEDESTRIANS

CROSSING AT SIGNALIZED INTERSECTIONS

MANY PEDESTRIANS MAY BE UNAWARE OF JUST HOW BLIND PEDESTRIANS ARE ABLE TO NAVIGATE PEDESTRIAN TRAFFIC. BELOW ARE JUST A FEW OF THE STEPS BLIND PEDESTRIANS TAKE, SO BE AWARE!

1. LOCATING THE STREET | PEDESTRIANS

WHO ARE BLIND DETERMINE WHEN THEY REACH A STREET USING A COMBINATION OF CUES, SUCH AS THE CURB OR SLOPE OF A RAMP, TRAFFIC SOUNDS, AND DETECTABLE WARNINGS.


2. STREET RECOGNITION | THEY THEN RECOGNIZE WHICH STREET THEY HAVE COME TO. MANY DEVELOP A MENTAL MAP AND TRACK WHERE THEY ARE WITHIN IT DUE TO THE INFORMATION NOT ALWAYS BEING PROVIDED IN AN ACCESSIBLE FORMAT. THEY MAY ALSO SEEK ASSISTANCE FROM OTHERS.

3. INTERSECTION ASSESSMENT | THEY ALSO

OBTAIN CRITICAL INFORMATION ABOUT THE SURROUNDING INTERSECTION SUCH AS LOCATION OF THE CROSSWALK, DIRECTION OF THE OPPOSITE CORNER, NUMBER OF INTERSECTING STREETS, WIDTH OF THE STREET TO BE CROSSED, AND ANY ISLANDS OR MEDIANS. SOUNDS OF TRAFFIC ALSO HELP TO DETERMINE SOME OF THESE FACTORS.

4. CROSS THE ROADWAY | THEY THEN ALIGN

TO FACE TOWARDS THE DESTINATION CURB, DETERMINE THE INTERSECTION IS SIGNALIZED, AND PUSH A BUTTON (WHEN NECESSARY). ONE TECHNIQUE USED BY BLIND PEDESTRIANS IS TO CROSS WHEN THERE IS A SURGE OF THROUGH TRAFFIC ON THE CLOSEST SIDE OF THE STREET PARALLEL TO THEIR DIRECTION OF TRAVEL.






DECODE THE MESSAGE!

PEOPLE WHO ARE BLIND TYPICALLY USE BRAILLE IN ORDER TO READ STREET SIGNS AND OTHER CRITICAL INFORMATION BY TOUCH. USE THE BRAILLE ALPHABET BELOW TO DECODE THE MESSAGE FROM SALLY!

The Braille Alphabet





 $\circ \bullet$

••

 $\bullet \circ \circ \bullet \bullet \circ \bullet \bullet \circ \circ \circ \bullet \bullet \circ \circ \bullet \circ$

 $00 \bullet 0$

Ο

Ο

Ο 0

 \cap

BE SURE TO TAKE SALLY'S ADVICE IN ORDER TO STAY SAFE WHILE WALKING!

00

• 0

00 00

 $\circ \bullet$

 \bullet \circ

0

 \cap

0

00

 \bigcirc

 $\circ \bullet$

WORD SEARCH!

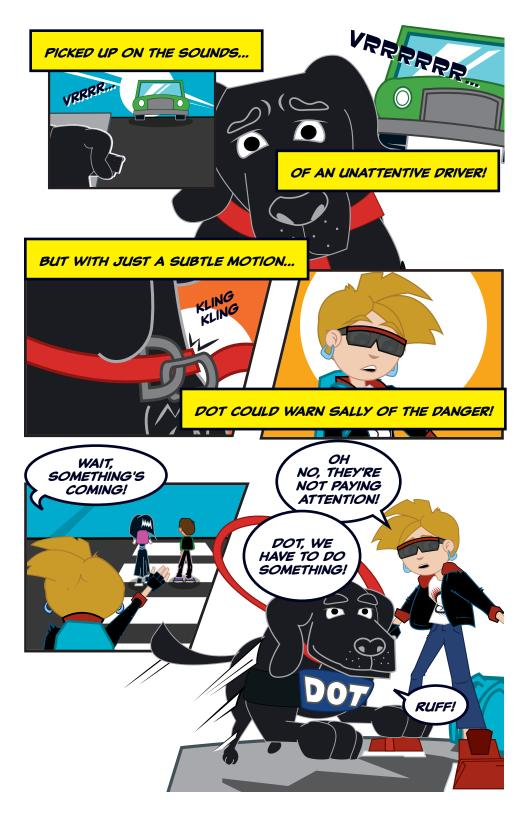
CAN YOU SPOT THE SAFETY WORDS BELOW?

Α	Т	U	U	Κ	G	V	Μ	K	С	V	Ν	S	Α	Κ
G	С	S	Υ	U	L	1	Χ	G	н	н	0	Α	н	L
Υ	R	С		J	V	Α	W	Μ	Ρ	Ζ	I	F	Α	Α
Μ	V	D	E	S	G	J	W	Т	I	Κ	Т	Ε	Ο	W
К	E		G	S	S	Υ	V	G	Ε	L	Ν	Т	V	Е
J	В	С	F	Т	S	Α	Ρ	Ρ	L	Ρ	E	Y	Р	D
В	L	I	Ν	D	D	0	G	Α	S	Е	Т	Ν	G	I.
К	Ο	0	L	Х	L	J	Ν	R	В	D	Т	0	н	S
U	G	D	Х		Α	G	Α	н	Α	Ε	Α	W	С	F
Y	G	В	S	Y	1	C	R	0	S	S	W	Α	Ĺ	ĸ
D	U	T	E	S	Ĥ	ĸ	G	S	J	T	Α	Q	U	X
-	E	Ľ.	ĸ	W	v	J	T	N	0	R	G	S	J	Y
_	_					-								-
Ν	S	L	Q	R	н	0	U	X	К		Α	Т		Q
D	Ε	Ν	0	H	U	E	S	Κ	R	Α	0	D	Ζ	W
R	Μ	Т	Z	F	X	L	X	Χ	G	Ν	X	Q	0	Н

Safety Blind Guide Signal **Crosswalk** Attention Listen Cars Assist


Sidewalk Access Dog **Pedestrian** Look Walk






NAVIGATE THE MAZE!

HELP GUIDE SALLY AND DOT TO SCHOOL SAFELY! REMEMBER TO USE THE SIDEWALK AND CROSSWALKS ONLY!



TIP: REMEMBER TO FOLLOW SIGNS AND ROAD MARKINGS WHILE MOVING ALONG THE SIDEWALK!





ANSWER KEY

A		U	U		G	v	м	к	С	v		S	Α	К	
G	Ċ	S	Y	Ŭ	X		X	G	H	Ĥ	0	Ă	H	Ľ	
Y	R	C			V	А	W	Μ	Ρ	Ζ	ы	F	Α	Α	
Μ	V	D	E	S	G	J	W	Т	I	Κ	т	E	Ο	W	
Κ	E		G	5	S	Y	V	G	E	┶	Ν	Т	V	E	
J	В	С	F		5	A	Ρ	Р		Ρ	E	Y	Ρ	D	
В	L	I	Ν	D	D	Ō	G	A	S	E	т	Ν	G		
Κ	0	0	L	X	L	J	N	R	В	D	т	0	н	S	
U	G	D	Х	I	A	G	A	H	Α	E	Α	W	С	F	_
Y	G	B	S	Y	1		R	0	S	S	W	Α	L	Κ	
D	U	Т	E	S	Н	K	G	S	J	Т	Α	Q	U	Х	
	E	L	Κ	W	V	J	Т	Ν	Ο	R	G	S	J	Y	
N	S	L	Q	R	н	Ο	U	Χ	Κ		Α	Т	I	Q	
D	Ε	Ν	Ο	н	U	Е	S	Κ	R	Α	Ο	D	Ζ	W	
R	Μ	T	Z	F	Χ	L	X	X	G	Ν	X	Q	Ο	Н	

