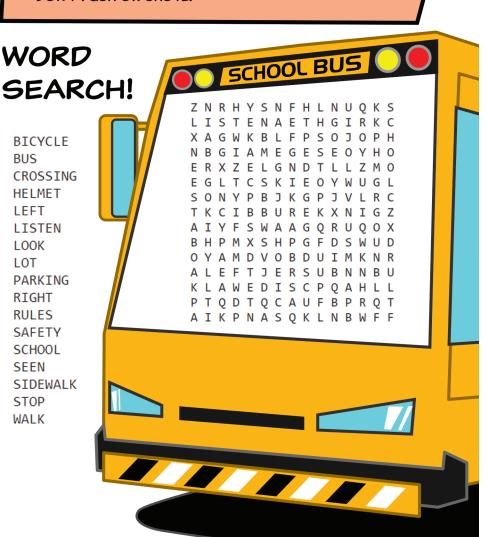


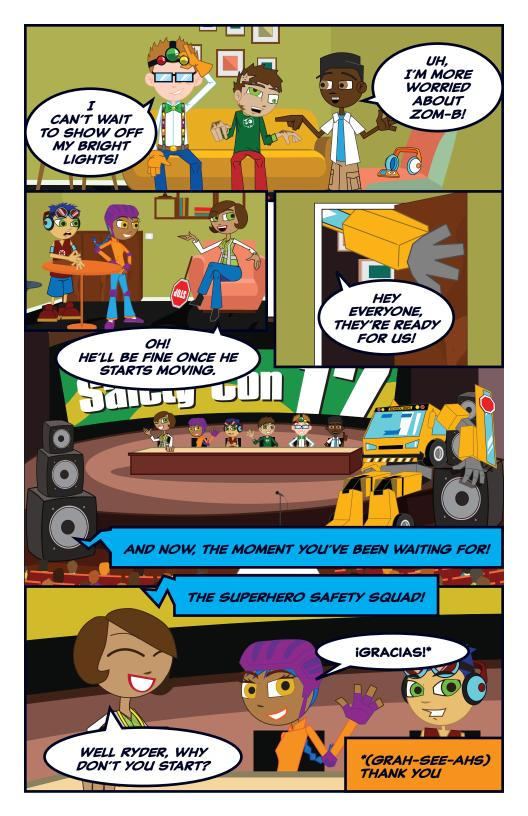


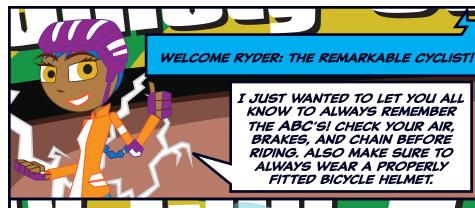
SCHOOL BUS SAFETY

- · GET TO THE BUS STOP EARLY.
- TAKE THE TIME TO GET TO KNOW YOUR BUS DRIVER.
- · ALWAYS WALK TO AND FROM THE BUS.
- · STAND BACK FROM THE ROAD WHILE WAITING FOR THE BUS.
- WHEN THE BUS ARRIVES, STAND AT LEAST 3 GIANT STEPS AWAY FROM THE STREET.
- WAIT FOR THE BUS TO STOP, THE DOOR TO OPEN AND THE DRIVER TO SAY IT IS OK BEFORE STEPPING IN.
- · NEVER WALK BEHIND THE BUS.
- · DON'T PUSH OR SHOVE.









NEXT IS VISIONAIRE: THE SUPER SENSER!

PARENTS. REMEMBER KIDS THAT ARE TWELVE YEARS OLD OR YOUNGER SHOULD ONLY RIDE IN THE BACKSEAT AND ALWAYS WEAR A SEAT BELT. YOUNGER KIDS WHO ARE NOT BIG ENOUGH FOR A SEAT BELT SHOULD BE IN A BOOSTER SEAT IN THE BACK **UNTIL THEY ARE READY!**

SCHOOL BUS



METRO: THE SUPER ROBOT BUS!

AT YOUR BUS STOP. STAY BACK FROM THE ROAD WHILE WAITING FOR YOUR BUS (AT LEAST 3 GIANT STEPS FROM THE STREET). DRIVERS SHOULD ALSO KNOW THAT AN EXTENDED STOP ARM AND RED FLASHING LIGHTS MEANS A BUS HAS STOPPED. DRIVERS SHOULD STOP AND WAIT UNTIL THE BUS BEGINS MOVING.



THEN. WALKER AND ZOM-B!

WE'RE HERE TO TALK TO YOU ABOUT BEING SAFE WHILE WALKING! BE SURE TO WALK. DON'T RUN. AND DON'T PLAY AROUND NEAR TRAFFIC!

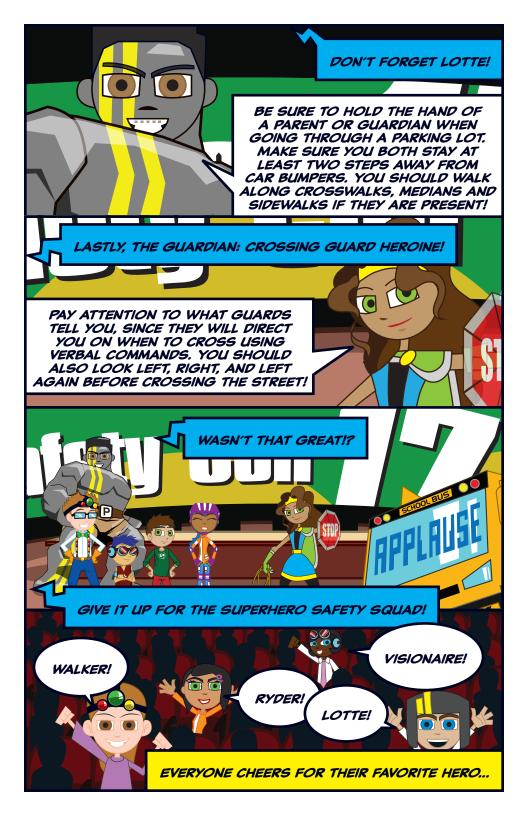
ALSO. IF YOU'RE WALKING AT NIGHT. DON'T FORGET TO WEAR BRIGHT CLOTHES OR REFLECTIVE MATERIALS.

FIND THE DIFFERENCES!

There are 17 differences in all, can you find them?



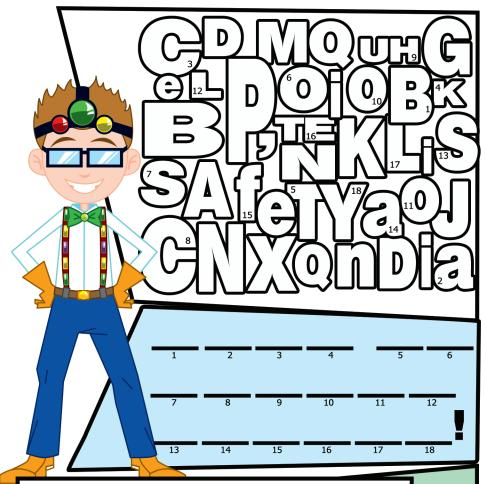








COLOR THE LETTERS THAT HAVE NUMBERS IN THEM. MATCH THEM TO THE NUMBERS IN THE SPACES BELOW TO DECODE THE PHRASE.



WALKING SAFELY TO SCHOOL

- · ALWAYS WALK ON THE SIDEWALK.
- · IF THERE IS NO SIDEWALK, WALK FACING TRAFFIC.
- · ALWAYS BE SAFE WHEN WALKING NEAR TRAFFIC.
- · WALK, DON'T RUN.
- DON'T PLAY AROUND WITH FRIENDS OR PUSH.
- · STAY CLOSE TO A PARENT, GUARDIAN OR OLDER SIBLING.
- · STAY AWAY FROM CARS AND BUSY ROADS.
- DON'T LET TOYS, PHONES OR ANYTHING DISTRACT YOU.



ANSWER KEY





